

# IME18-05BPSZCOS

IME

**INDUCTIVE PROXIMITY SENSORS** 





## Ordering information

| Туре            | Part no. |
|-----------------|----------|
| IME18-05BPSZC0S | 1040934  |

Included in delivery: BEF-MU-M18 (2)

Other models and accessories → www.sick.com/IME









### Detailed technical data

#### **Features**

| Housing                           | Cylindrical thread design |
|-----------------------------------|---------------------------|
| Housing                           | Standard                  |
| Thread size                       | M18 x 1                   |
| Diameter                          | Ø 18 mm                   |
| Sensing range S <sub>n</sub>      | 5 mm                      |
| Safe sensing range S <sub>a</sub> | 4.05 mm                   |
| Installation type                 | Flush                     |
| Switching frequency               | 1,000 Hz                  |
| Connection type                   | Male connector M12, 4-pin |
| Switching output                  | PNP                       |
| Output function                   | NO                        |
| Electrical wiring                 | DC 3-wire                 |
| Enclosure rating                  | IP67 <sup>1)</sup>        |

<sup>&</sup>lt;sup>1)</sup> According to EN 60529.

### Mechanics/electronics

| Supply voltage                 | 10 V DC 30 V DC     |
|--------------------------------|---------------------|
| Ripple                         | ≤ 10 %              |
| Voltage drop                   | $\leq$ 2 V $^{1)}$  |
| Current consumption            | 10 mA <sup>2)</sup> |
| Time delay before availability | ≤ 100 ms            |
| Hysteresis                     | 5 % 15 %            |

 $<sup>^{1)}</sup>$  At I $_{\rm a}$  max.

<sup>&</sup>lt;sup>2)</sup> Without load.

 $<sup>^{</sup>m 3)}$  Ub and Ta constant.

<sup>&</sup>lt;sup>4)</sup> Of Sr.

| Reproducibility                        | ≤ 2 % <sup>3) 4)</sup>                  |
|--|---|
| Temperature drift (of S <sub>r</sub> ) | ± 10 %                                  |
| EMC                                    | According to EN 60947-5-2               |
| Continuous current I <sub>a</sub>      | ≤ 200 mA                                |
| Short-circuit protection               | <b>√</b>                                |
| Reverse polarity protection            | <b>√</b>                                |
| Power-up pulse protection              | ✓                                       |
| Shock and vibration resistance         | 30 g, 11 ms/10 Hz 55 Hz, 1 mm           |
| Ambient operating temperature          | -25 °C +75 °C                           |
| Housing material                       | Brass, nickel-plated                    |
| Sensing face material                  | Plastic, PA 66                          |
| Housing length                         | 69 mm                                   |
| Thread length                          | 52 mm                                   |
| Tightening torque, max.                | ≤ 40 Nm                                 |
| Items supplied                         | Mounting nut, brass, nickel-plated (2x) |
| UL File No.                            | NRKH.E181493                            |

<sup>&</sup>lt;sup>1)</sup> At I<sub>a</sub> max.

# Safety-related parameters

| MTTF <sub>D</sub>        | 1,735 years |
|--------------------------|-------------|
| <b>DC</b> <sub>avg</sub> | 0%          |

### Reduction factors

| Note                       | The values are reference values which may vary |
|----------------------------|--|
| St37 steel (Fe)            | 1  |
| Stainless steel (V2A, 304) | Approx. 0.8                                    |
| Aluminum (AI)              | Approx. 0.45                                   |
| Copper (Cu)                | Approx. 0.4                                    |
| Brass (Br)                 | Approx. 0.4                                    |

#### Installation note

| Remark | Associated graphic see "Installation" |
|--------|---------------------------------------|
| В      | 18 mm                                 |
| c      | 18 mm                                 |
| D      | 15 mm                                 |
| F      | 40 mm                                 |

#### Classifications

| ECI@ss 5.0   | 27270101 |
|--------------|----------|
| ECI@ss 5.1.4 | 27270101 |
| ECI@ss 6.0   | 27270101 |
| ECI@ss 6.2   | 27270101 |

<sup>2)</sup> Without load.

 $<sup>^{</sup>m 3)}$  Ub and Ta constant.

<sup>4)</sup> Of Sr

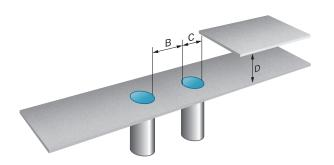
# IME18-05BPSZCOS | IME

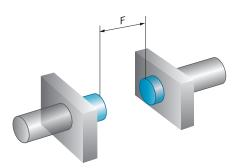
# INDUCTIVE PROXIMITY SENSORS

| ECI@ss 7.0     | 27270101 |
|----------------|----------|
| ECI@ss 8.0     | 27270101 |
| ECI@ss 8.1     | 27270101 |
| ECI@ss 9.0     | 27270101 |
| ECI@ss 10.0    | 27270101 |
| ECI@ss 11.0    | 27270101 |
| ETIM 5.0       | EC002714 |
| ETIM 6.0       | EC002714 |
| ETIM 7.0       | EC002714 |
| UNSPSC 16.0901 | 39122230 |

#### Installation note

Flush installation



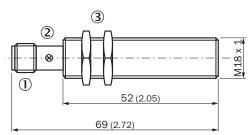


# Connection diagram

Cd-007

## Dimensional drawing (Dimensions in mm (inch))

IME18 Standard, connector, flush



- ① Connection
- ② Indication LED
- 3 Fastening nuts (2x); width across 24, metal

#### Recommended accessories

Other models and accessories → www.sick.com/IME

|               | Brief description  | Туре                   | Part no. |  |
|---------------|--|------------------------|----------|--|
| Mounting bra  | Mounting brackets and plates   |                        |          |  |
|               | Mounting plate for M18 sensors, steel, zinc coated, without mounting hardware  | BEF-WG-M18             | 5321870  |  |
| 40            | Mounting bracket for M18 sensors, steel, zinc coated, without mounting hardware  | BEF-WN-M18             | 5308446  |  |
| Terminal and  | alignment brackets   |                        |          |  |
|               | Clamping block for round sensors M18, without fixed stop, plastic (PA12), glass-fiber reinforced, mounting hardware included $$        | BEF-KH-M18             | 2051481  |  |
|               | Clamping block for round sensors M18, with fixed stop, plastic (PA12), glass-fiber reinforced, mounting hardware included $$           | BEF-KHF-M18            | 2051482  |  |
| Plug connecto | ors and cables   |                        |          |  |
|               | Head A: female connector, M12, 4-pin, straight, A-coded<br>Head B: Flying leads<br>Cable: Sensor/actuator cable, PVC, unshielded, 2 m  | YF2A14-<br>020VB3XLEAX | 2096234  |  |
|               | Head A: female connector, M12, 4-pin, straight, A-coded<br>Head B: Flying leads<br>Cable: Sensor/actuator cable, PVC, unshielded, 5 m  | YF2A14-<br>050VB3XLEAX | 2096235  |  |
|               | Head A: female connector, M12, 4-pin, straight, A-coded<br>Head B: Flying leads<br>Cable: Sensor/actuator cable, PVC, unshielded, 10 m | YF2A14-<br>100VB3XLEAX | 2096236  |  |
| 3             | Head A: female connector, M12, 4-pin, angled, A-coded<br>Head B: Flying leads<br>Cable: Sensor/actuator cable, PVC, unshielded, 2 m    | YG2A14-<br>020VB3XLEAX | 2095895  |  |
|               | Head A: female connector, M12, 4-pin, angled, A-coded<br>Head B: Flying leads<br>Cable: Sensor/actuator cable, PVC, unshielded, 5 m    | YG2A14-<br>050VB3XLEAX | 2095897  |  |
|               | Head A: female connector, M12, 4-pin, angled, A-coded<br>Head B: Flying leads<br>Cable: Sensor/actuator cable, PVC, unshielded, 10 m   | YG2A14-<br>100VB3XLEAX | 2095898  |  |

# IME18-05BPSZCOS | IME

# INDUCTIVE PROXIMITY SENSORS

| Brief description  | Туре       | Part no. |
|--|------------|----------|
| Head A: female connector, M12, 4-pin, straight<br>Head B: -<br>Cable: unshielded | DOS-1204-G | 6007302  |
| Head A: female connector, M12, 4-pin, angled<br>Head B: -<br>Cable: unshielded   | DOS-1204-W | 6007303  |

# SICK AT A GLANCE

SICK is one of the leading manufacturers of intelligent sensors and sensor solutions for industrial applications. A unique range of products and services creates the perfect basis for controlling processes securely and efficiently, protecting individuals from accidents and preventing damage to the environment.

We have extensive experience in a wide range of industries and understand their processes and requirements. With intelligent sensors, we can deliver exactly what our customers need. In application centers in Europe, Asia and North America, system solutions are tested and optimized in accordance with customer specifications. All this makes us a reliable supplier and development partner.

Comprehensive services complete our offering: SICK LifeTime Services provide support throughout the machine life cycle and ensure safety and productivity.

For us, that is "Sensor Intelligence."

# **WORLDWIDE PRESENCE:**

Contacts and other locations -www.sick.com

